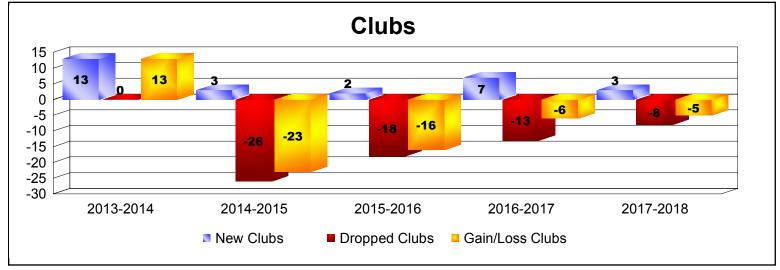
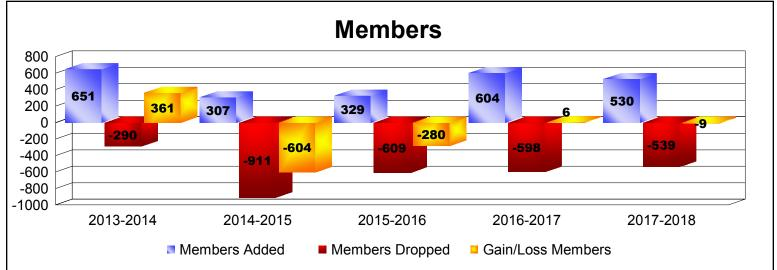
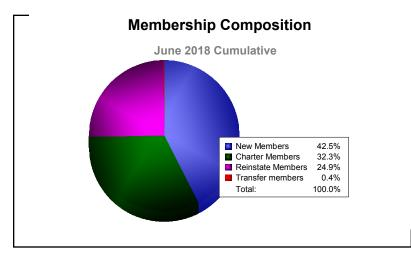
District 404 A2

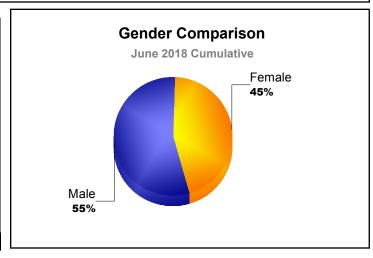
As of June 2018 Cumulative

Year	New Clubs	Dropped Clubs	Gain/ Loss Clubs	New Members	Charter Members	Reinstate Members	Transfer Members	Total Member Added	Total Members Dropped	Gain/ Loss Members
2013-2014	13	0	13	346	293	8	4	651	-290	361
2014-2015	3	-26	-23	207	92	1	7	307	-911	-604
2015-2016	2	-18	-16	155	109	62	3	329	-609	-280
2016-2017	7	-13	-6	270	221	109	4	604	-598	6
2017-2018	3	-8	-5	225	171	132	2	530	-539	-9
Average	6	-13	-7	241	177	62	4	484	-589	-105









MBR0065 Page 1 of 1 8/27/2018 9:25:05AM